
TwinPoint Gen2 HOLLOW PANELS





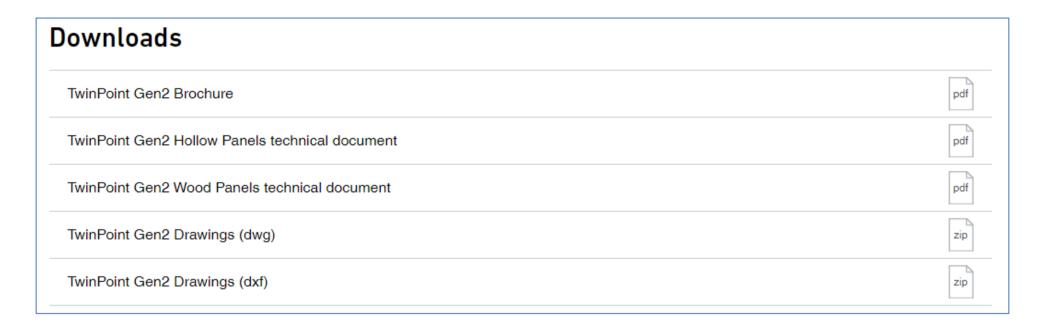
FILE DOWNLOAD INFORMATION



Download options

Centor's brochures, technical documents and drawings can be downloaded from;

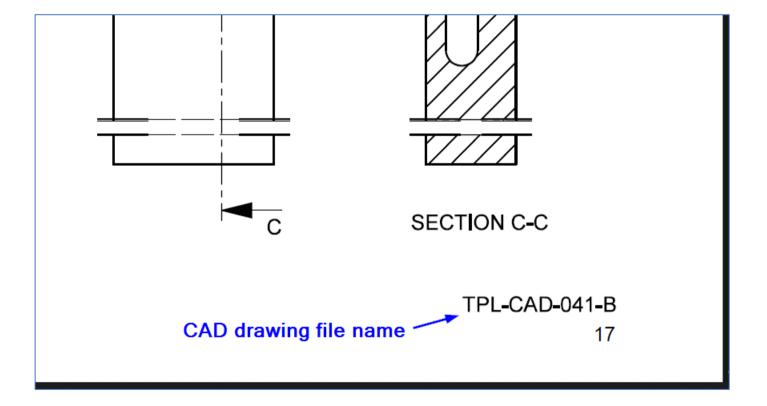
- 1. Bottom of the TwinPoint Gen2 website page
- 2. Professional section of Centor's webpage
- 3. This link. https://centor.com/au/hardware/accessories/centor-twinpoint-gen2



2D CAD drawing download

The drawings download provides a folder that contains all the drawings.

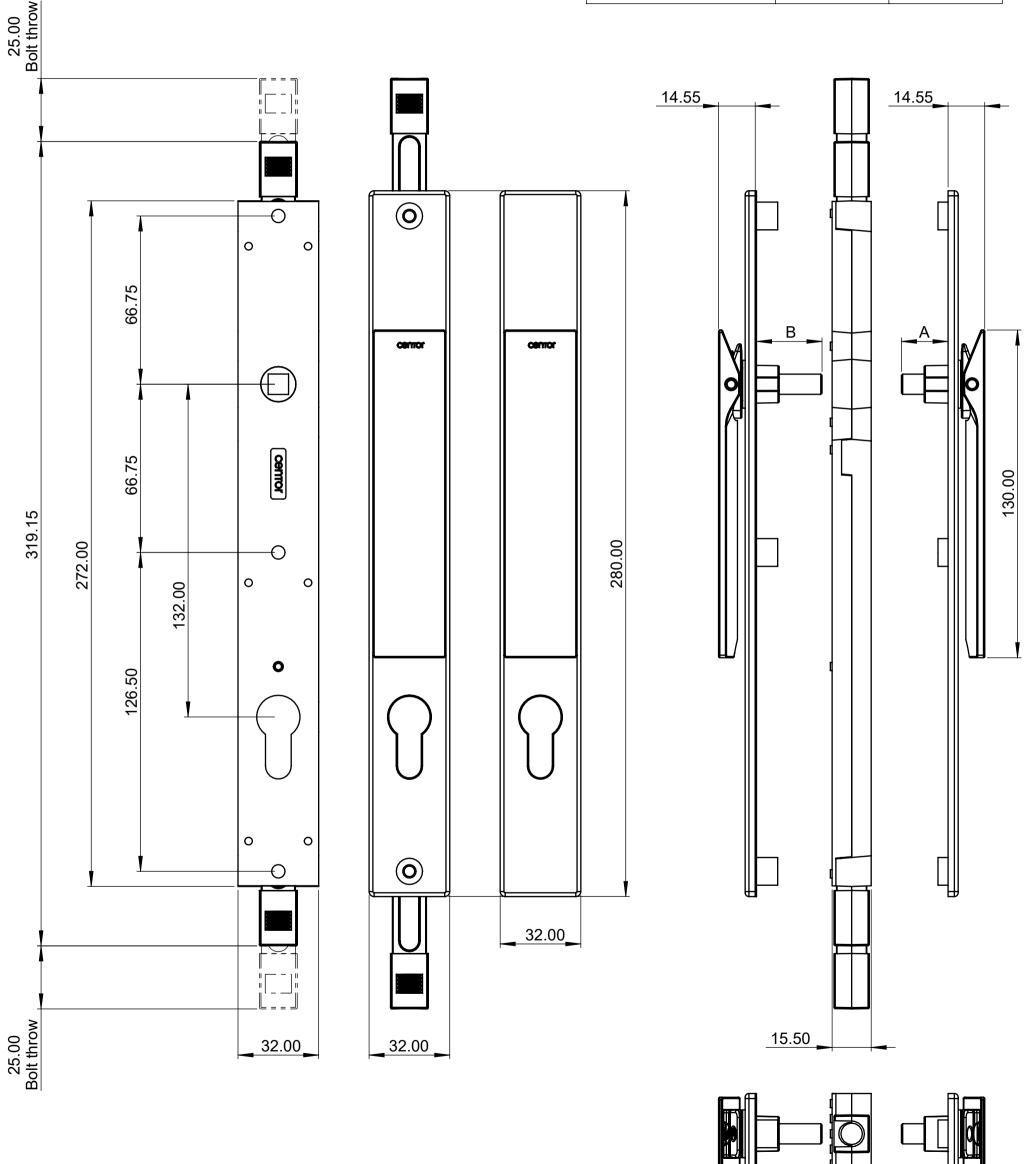
- 1. There are two folders. One for dwg and one for dxf.
- 2. Use the technical documents as an index to select the appropriate drawing. The drawing file name is printed at the bottom right corner of the page.



DOUBLE HANDLE KEYED

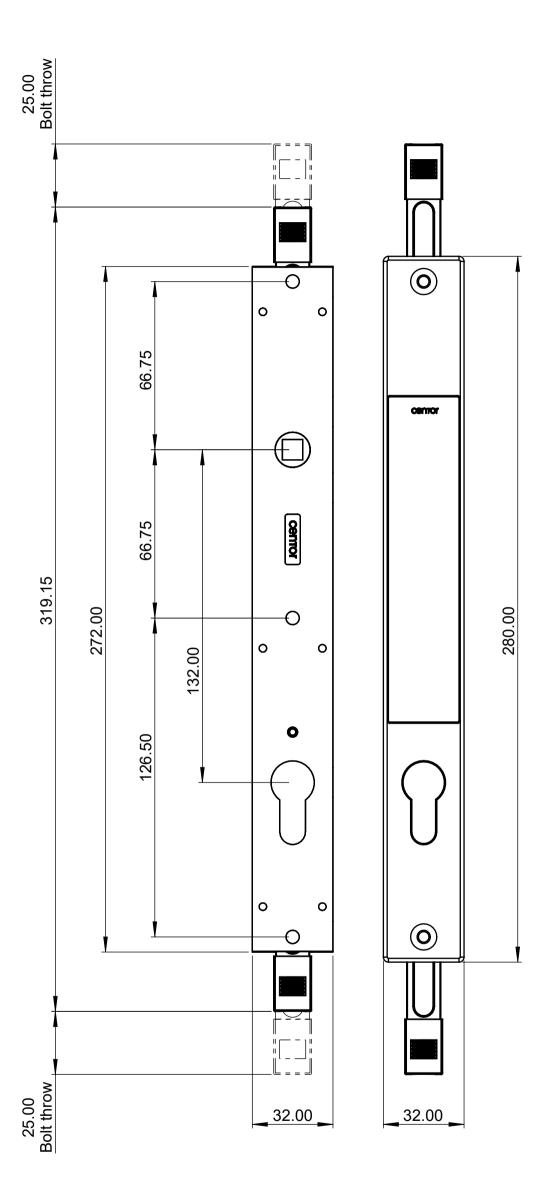


Handle item number	A (internal)	B (external)
TPL-001-AC-*	16.5mm	20.5mm
TPL-001-AE-*	16.5mm	24.5mm
TPL-001-CA-*	20.5mm	16.5mm
TPL-001-EA-*	24.5mm	16.5mm

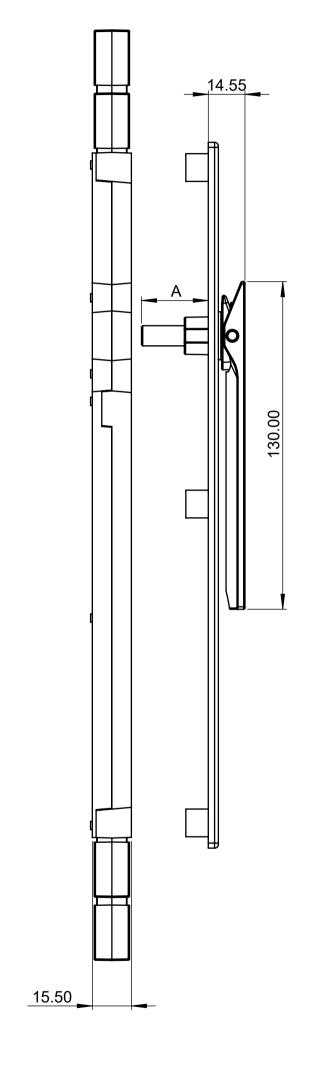


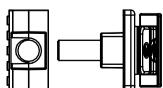
SINGLE HANDLE KEYED

centor



Handle item number	A (internal)
TPL-002-C-*	20.5mm
TPL-002-E-*	24.5mm
TPL-002-G-*	29.5mm

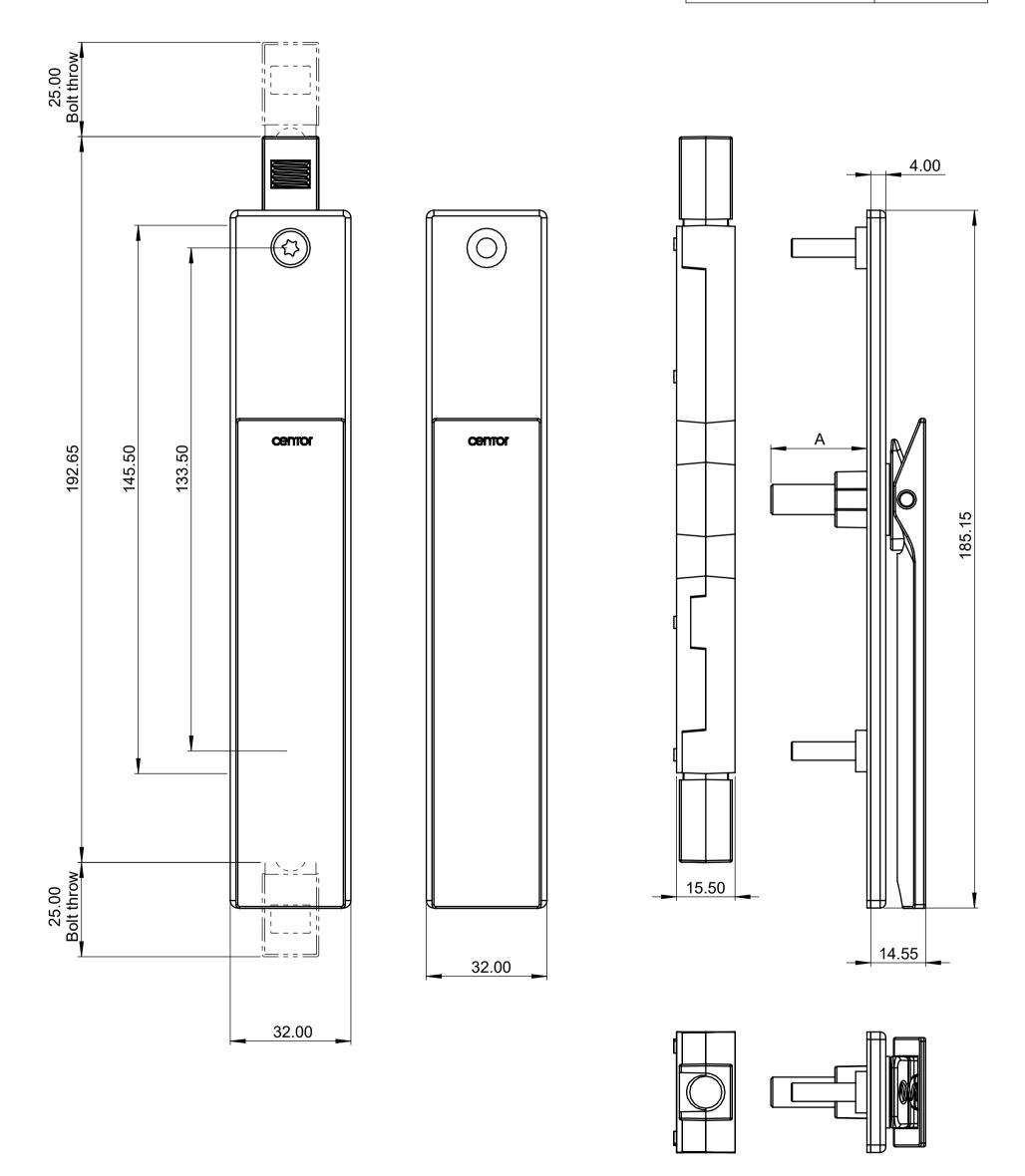




SINGLE HANDLE NON-KEYED

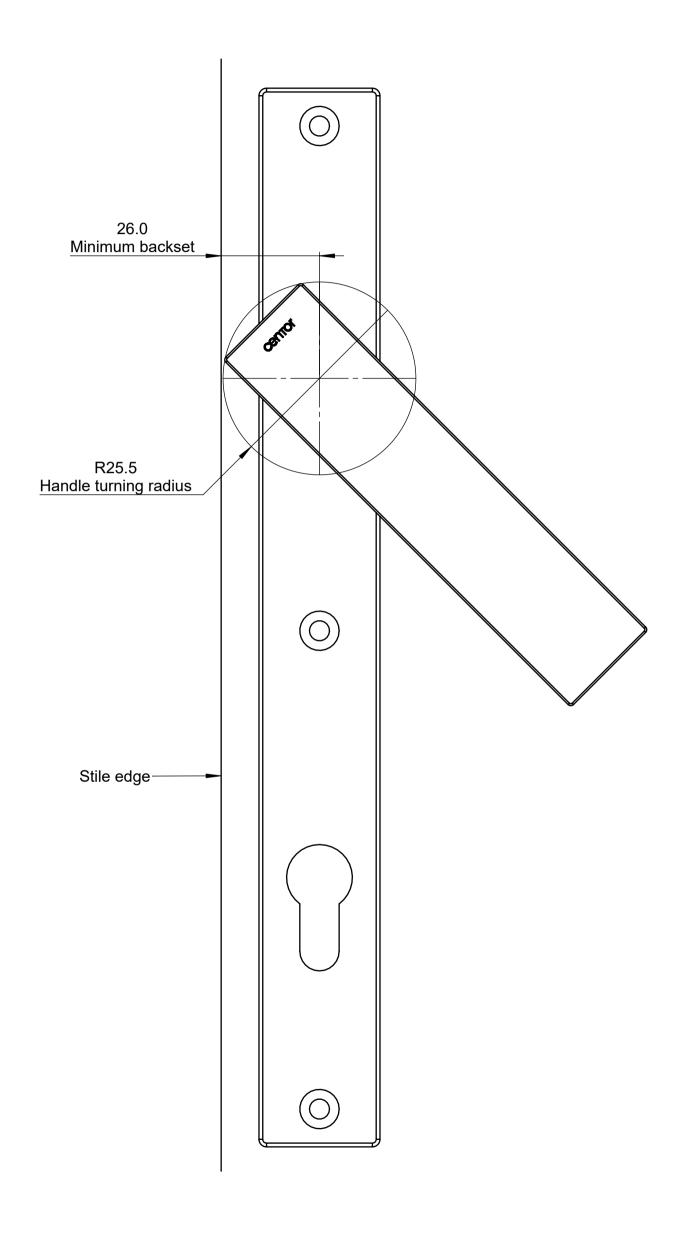


Handle item number	A (internal)
TPL-002-C-*	20.5mm
TPL-002-E-*	24.5mm
TPL-002-G-*	29.5mm



HANDLE BACKSET DETAIL





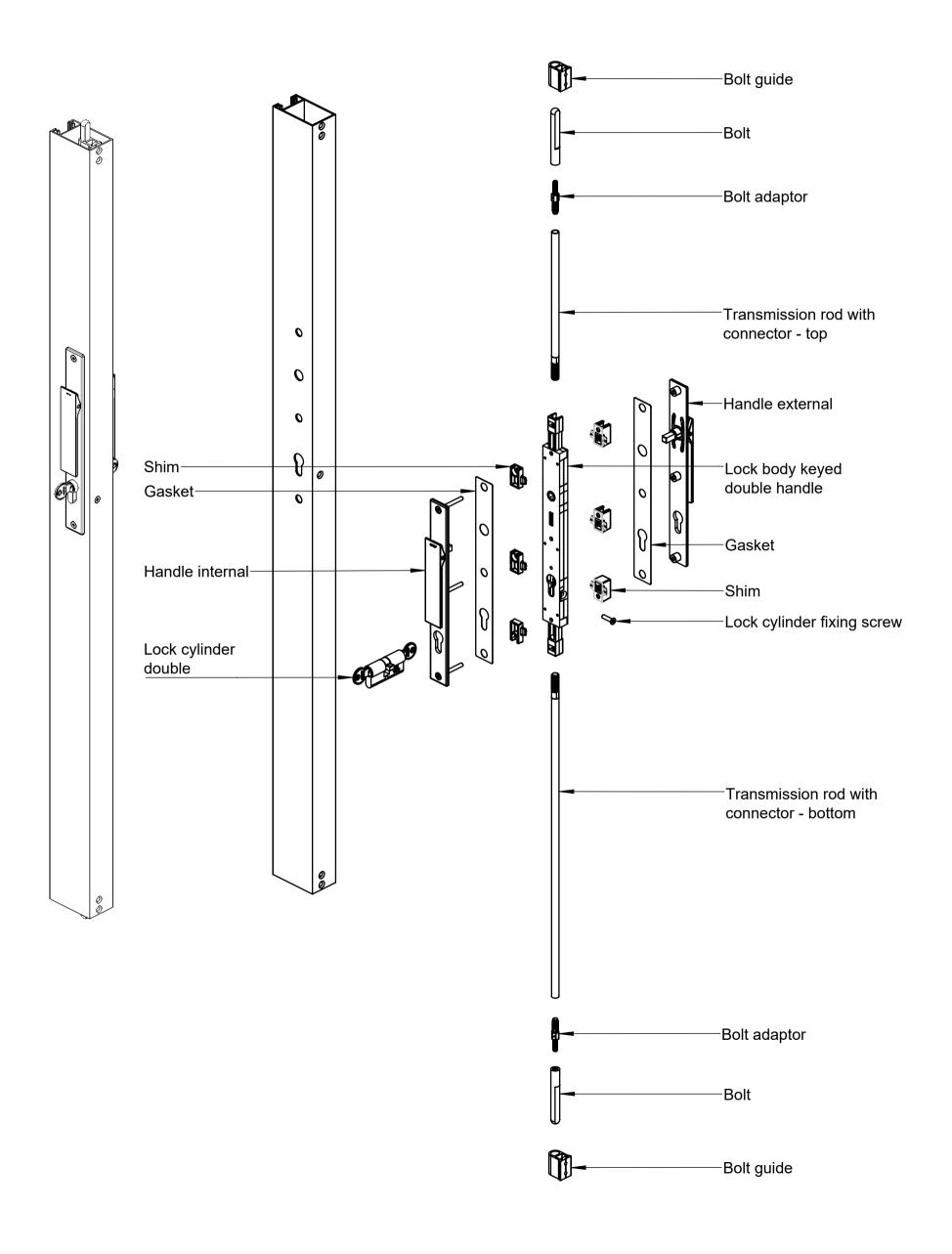
Notes:

Keyed handle shown. Same requirements apply to non-keyed version.

PRODUCT DETAIL



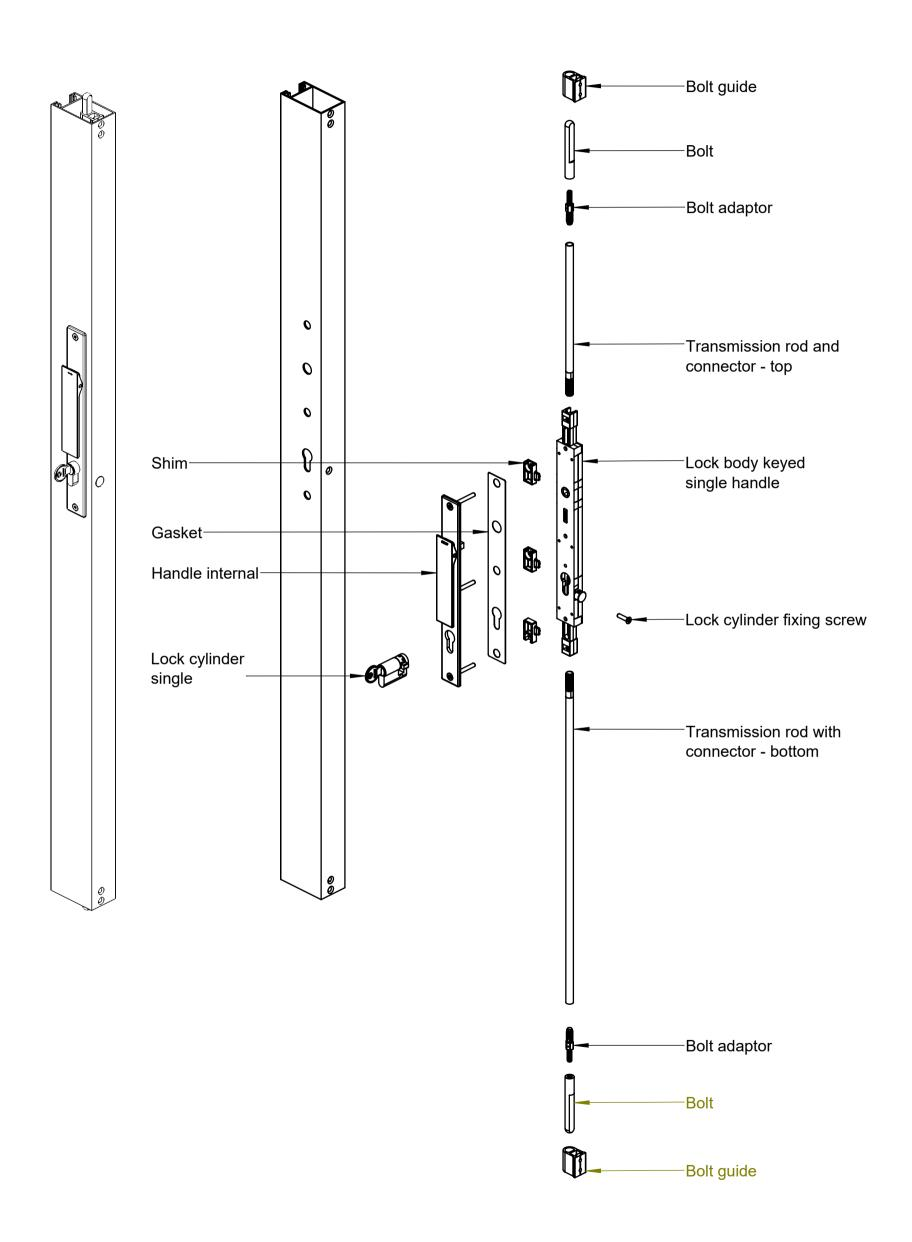
Hollow panel with TwinPoint Gen2 double handle keyed



PRODUCT DETAIL



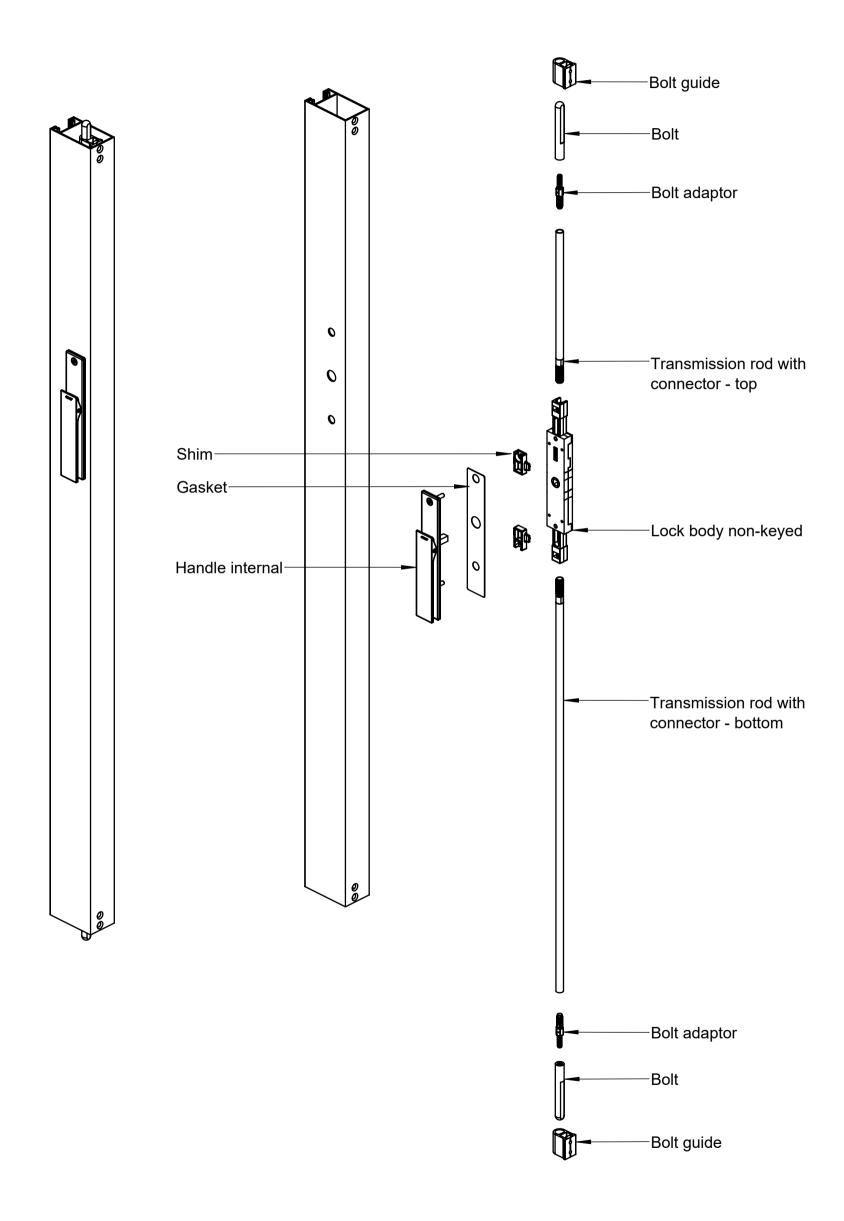
Hollow panels with TwinPoint Gen2 single handle keyed



PRODUCT DETAIL



Hollow panels with TwinPoint Gen2 single handle non-keyed



ASSEMBLY DETAIL



Keyed Non-keyed 0

Notes: Lock shown in extended state.

TRANSMISSION ROD LENGTH FORMULA

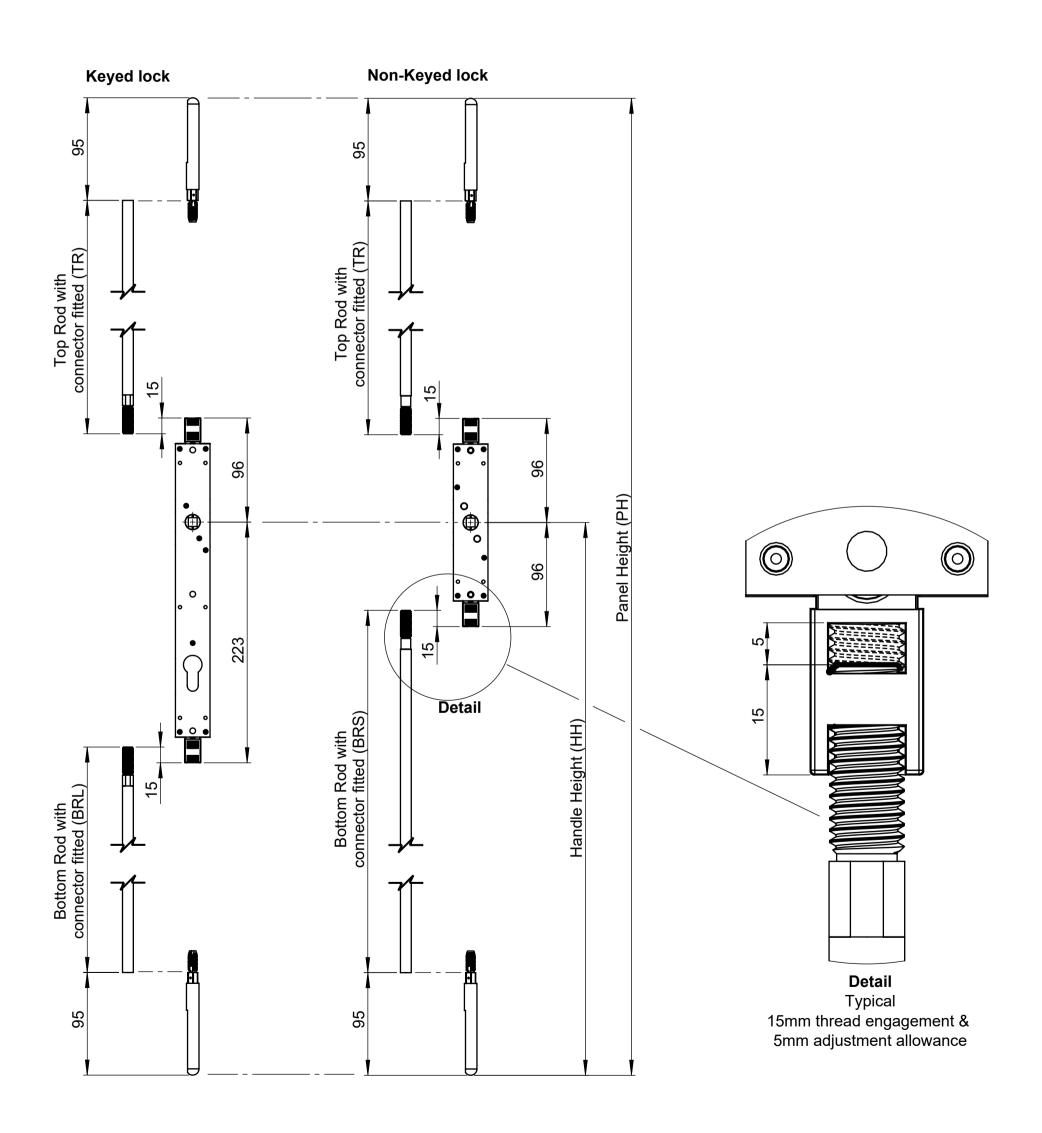


Transmission rods with attached bolt

Тор	All	TR = PH - HH - 176
Bottom	Non keyed lock	BRS = HH - 176
Bottom	Keyed lock	BRL = HH - 303

Notes:

All dimensions in mm.



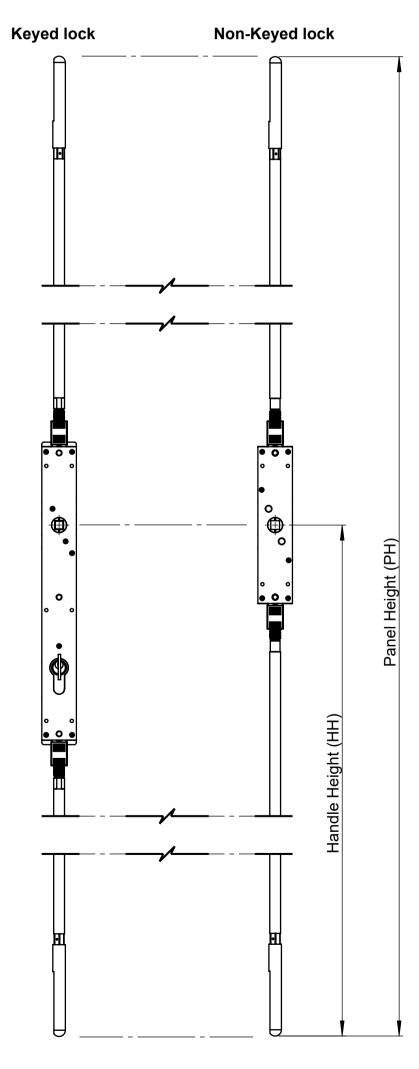
PANEL AND HANDLE HEIGHT LIMITS



Handle height		Panel height				
		Min	Max. with nominal transmission rod kit			
				2440	3050	4000
Standard	All locks	1040	1347	2622	3232	4182
Min	Non keyed lock	307	614	1889	2499	3449
IVIIII	Keyed lock	434	741	2016	2626	3576
Max	Non keyed lock	1152	1459	2734	3344	4294
IVIAX	Keyed lock	1279	1586	2861	3471	4421

Notes:

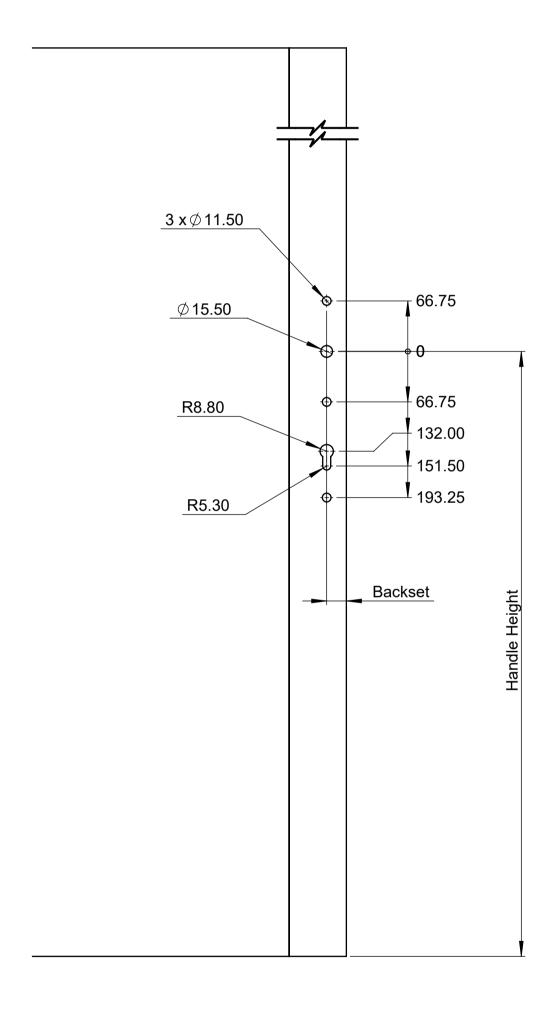
- 1. All dimensions in mm.
- 2. The minimum handle and panel heights require the lock body and bolt guide to be aligned (refer page LOCK BODY AND BOLT ALIGNMENT)

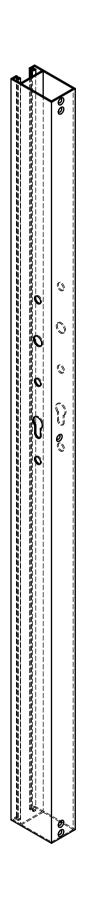


ROUTING DETAIL



Hollow panels with TwinPoint Gen2 double handle keyed

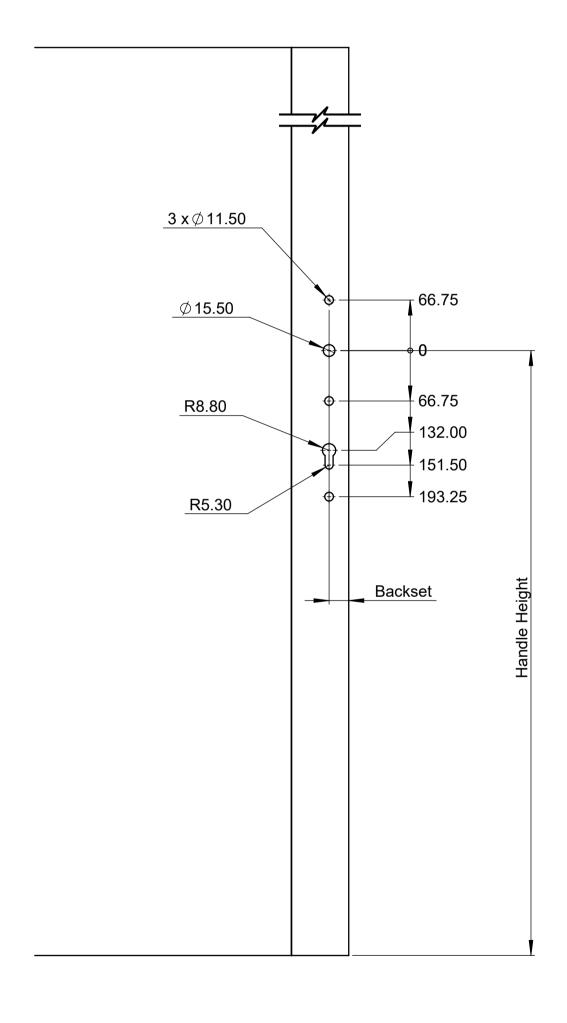


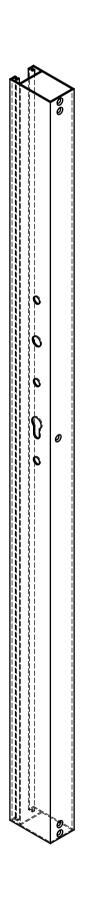


ROUTING DETAIL



Hollow panels with TwinPoint Gen2 single handle keyed

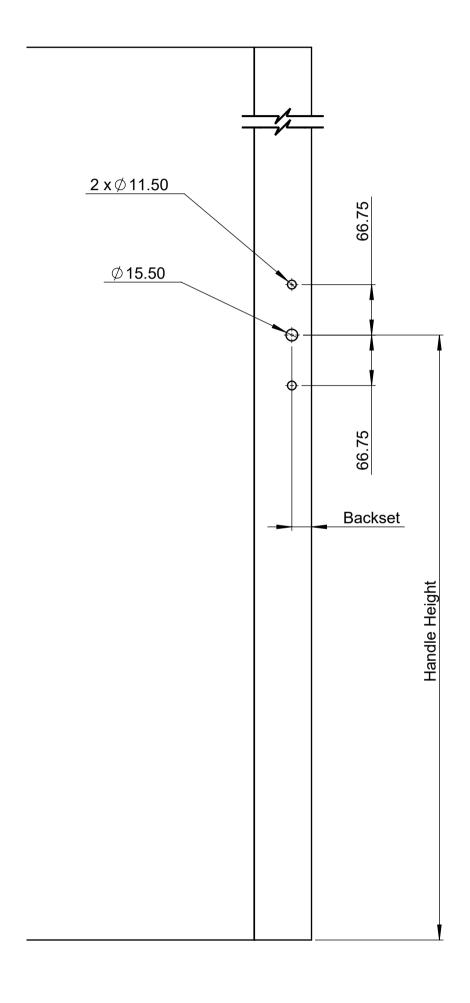





ROUTING DETAIL



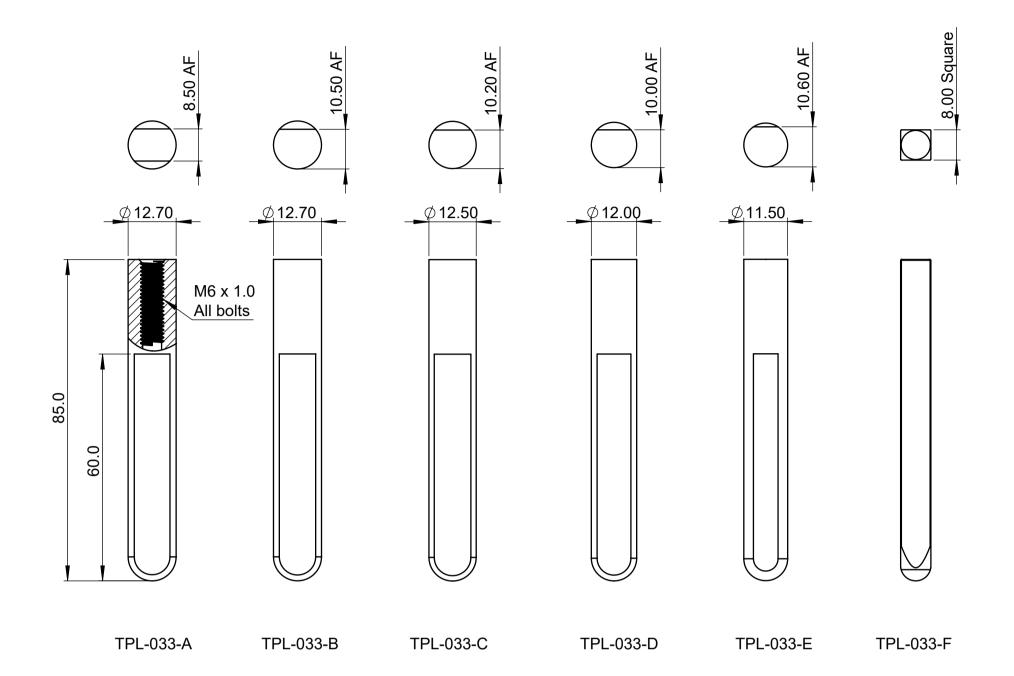
Hollow panels with TwinPoint Gen2 single handle non-keyed



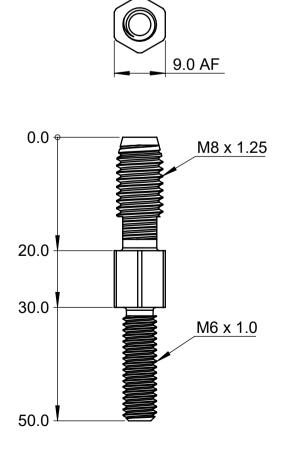


BOLT DETAILS

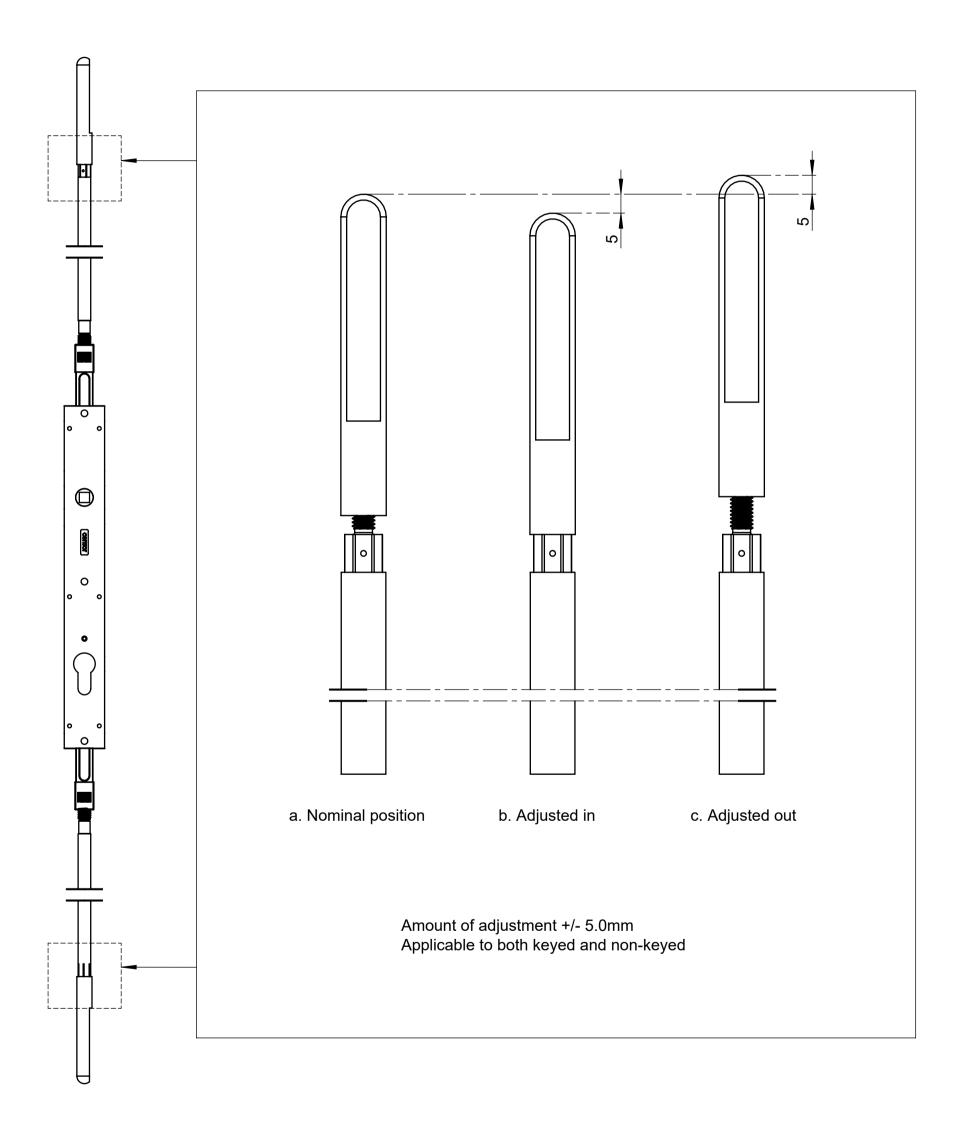




The bolt adaptor (supplied with any bolt)

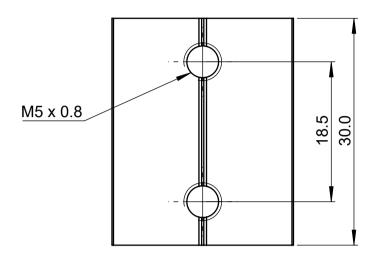


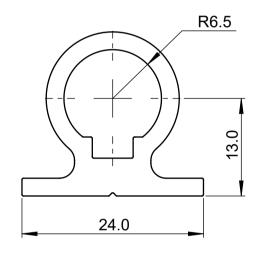




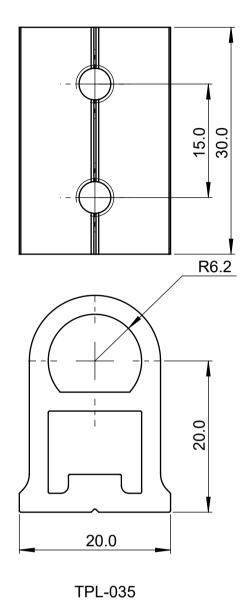
BOLT GUIDE DETAILS

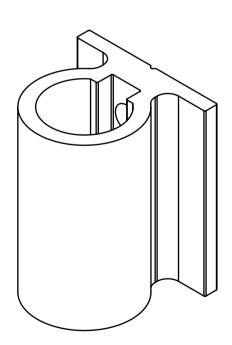
centor^{*}

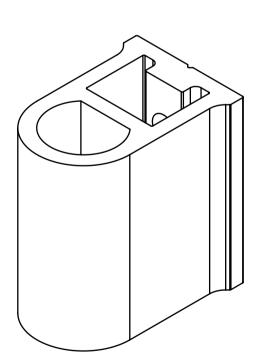




TPL-034



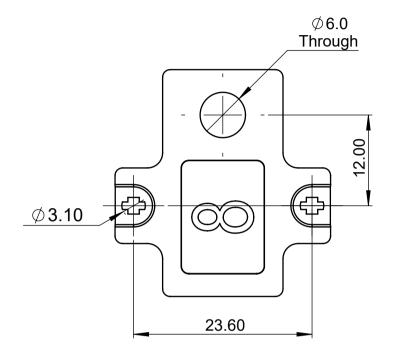


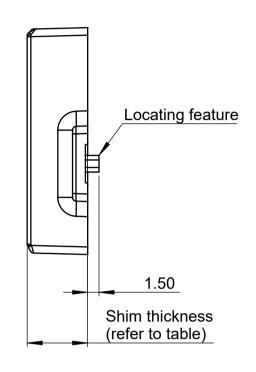


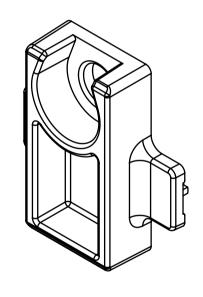
SHIM DETAIL

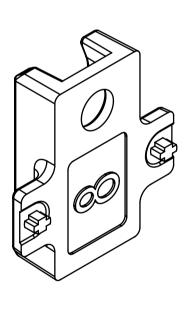


Shim thickness
5mm
8mm
16mm









Notes:

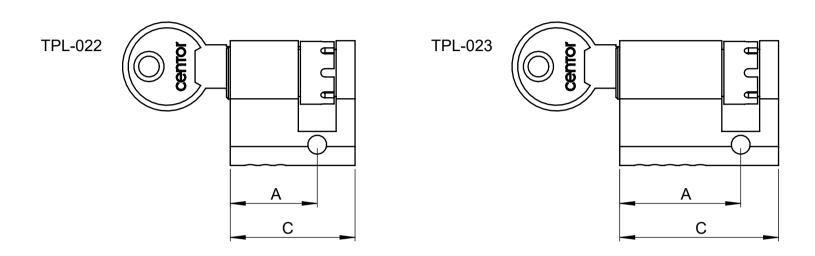
8mm shim shown.

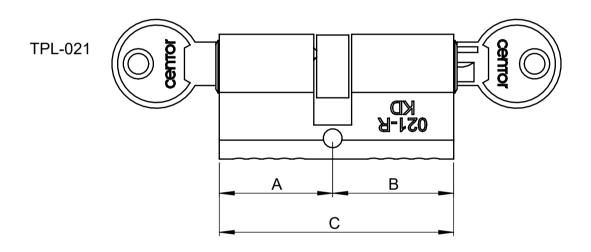
LOCK CYLINDER DETAIL

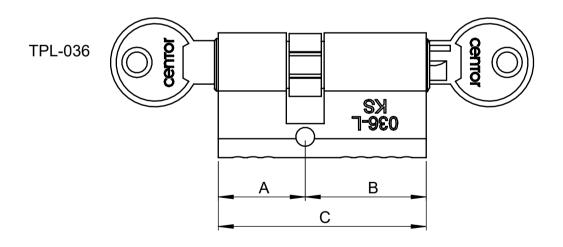


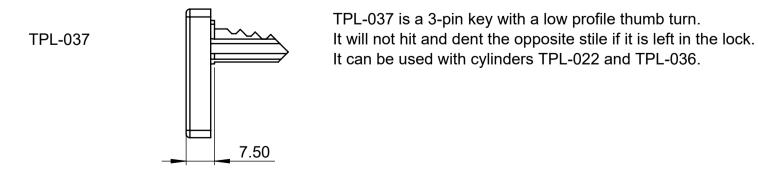
Cylinder size

	Cylinder type	Dimension (mm)			
		Α	В	С	
	TPL-021	30	32	62	
	TPL-022	23	n/a	33	
	TPL-023	32	n/a	42	
	TPL-036	23	32	55	









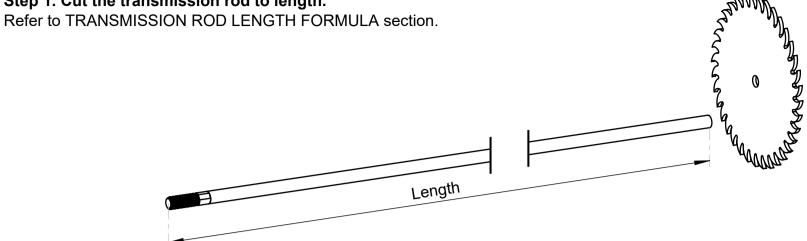
Notes:

1. Single cylinders TPL-022 and TPL-023 can be rehanded and the rehanding instruction is provided in the cylinder kit.

TANSMISSION ROD AND BOLT ASSEMBLY

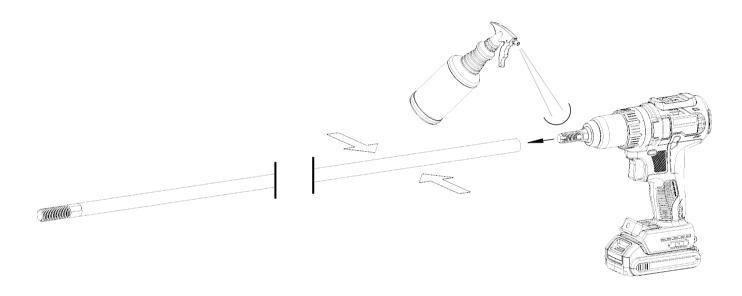


Step 1. Cut the transmission rod to length.



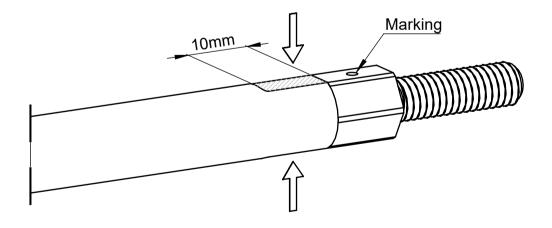
Step 2. Fit the bolt adaptor.

- Clamp the transmission rod so it doesn't rotate.
- Insert the adaptor into power drill and hold firmly drill with 13mm or 1/2" chuck is recommended.
- Apply thread cutting fluid or WD40 to adaptor.
- Set the drill to low speed and high torque.
- Align the drill with transmission rod and drive adaptor into it until the adaptor bottoms out on its shoulder.



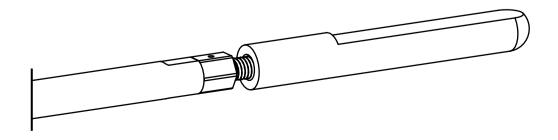
Step 3. Secure the bolt adaptor.

- Use a hammer to dent the tube to prevent the adaptor from rotating. Hit in line with the marking.
- Do the same on the opposite side.



Step 4. Fit the bolt.

- Thread the bolt onto the adaptor.
- After lock installed, adjust the bolt in and out to suit the panel height refer to **Bolt Adjustment Detail** section.

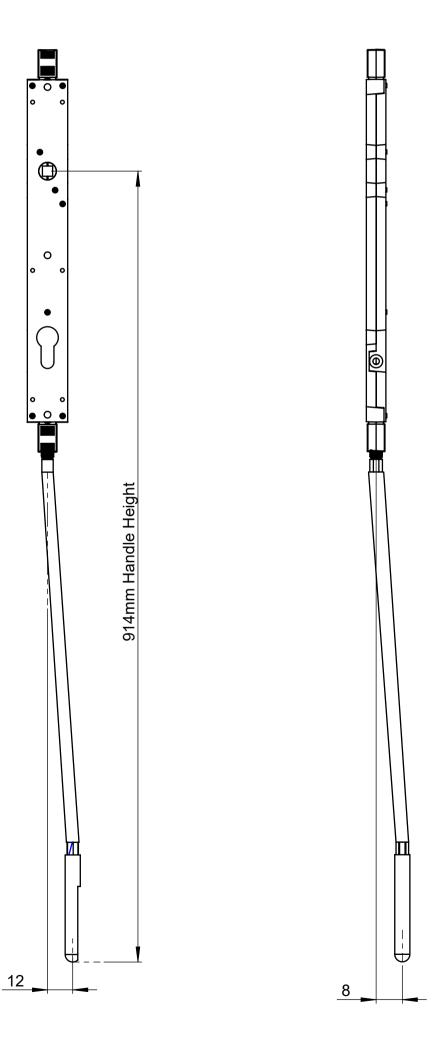


LOCK BODY AND BOLT ALIGNMENT



The lock body and bolt allow centain misalignment when fitted in hollow panel. The amount of misalignment is determined by the length of transmission rod.

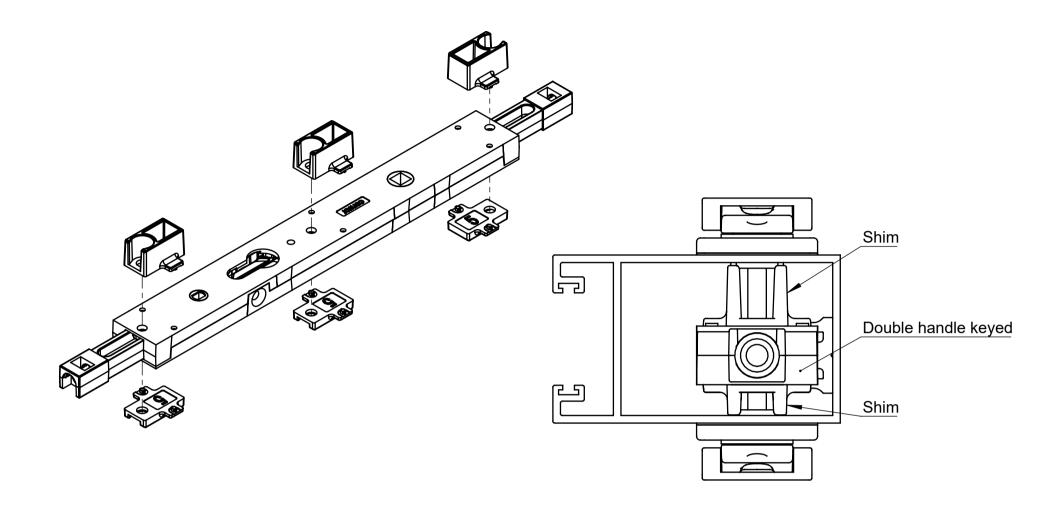
As a guide, the following graphics show the allowable misalignment for handle height 914mm.



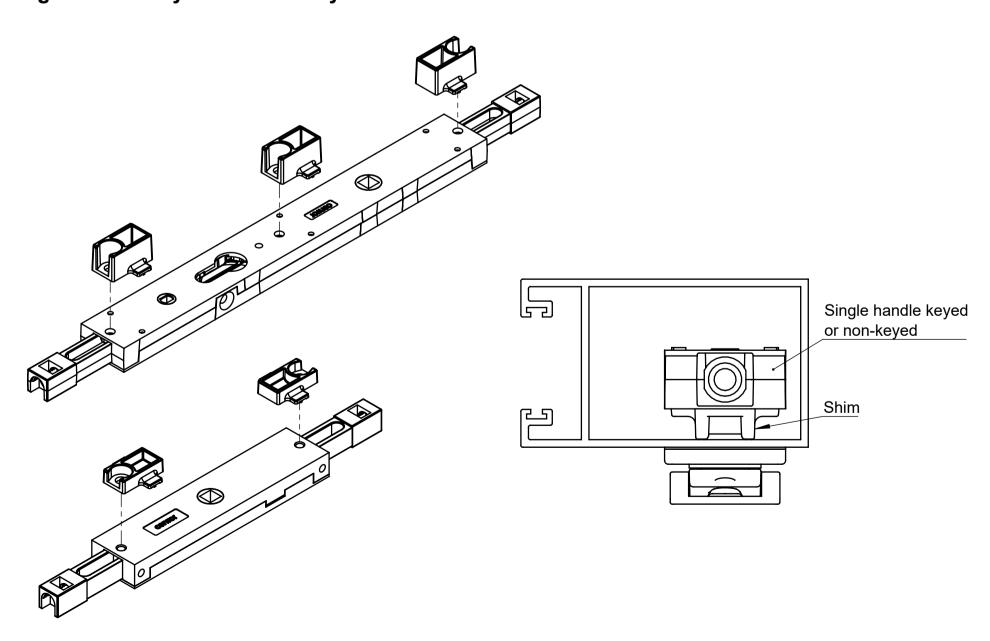
LOCK BODY AND SHIM ARRANGEMENT



Double handle keyed in hollow stile



Single handle keyed and non-keyed in hollow stile





Part	Item number	Item name
•		

Single Handles - non-keyed

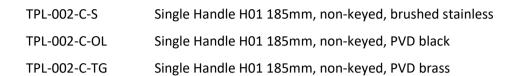
Contents

1 x handle set, 1 x gasket, 2 x mounting screws

38, 40, 42 & 45mm thick panels - 20.5mm spindle depth

Outward opening

outmand opening



Inward opening

38 & 40mm thick panels - 24.5mm spindle depth

TPL-002-E-S	Single Handle H01 185mm, non-keyed, brushed stainless		
TPL-002-E-OL	Single Handle H01 185mm, non-keyed, PVD black		
TPL-002-E-TG	Single Handle H01 185mm, non-keyed, PVD brass		
42 & 45mm thick panels - 29.5mm spindle depth			
TPL-002-G-S	Single Handle H01 185mm, non-keyed, brushed stainless		
TPL-002-G-OL	Single Handle H01 185mm, non-keyed, PVD black		

Single Handle H01 185mm, non-keyed, PVD brass

Single handles - keyed

Contents

1 x handle set, 1 x gasket, 2 x mounting screws

Outward opening

TPL-002-G-TG

38, 40, 42 & 45mm thick panels - 20.5mm spindle depth

TPL-024-C-S	Single Handle H01 280mm, keyed, brushed stainless
TPL-024-C-OL	Single Handle H01 280mm, keyed, PVD black
TPL-024-C-TG	Single Handle H01 280mm, keyed, PVD brass


Inward opening

38 & 40mm thick panels - 24.5mm spindle depth

TPL-024-E-S	Single Handle H01 280mm, keyed, brushed stainless
TPL-024-E-OL	Single Handle H01 280mm, keyed, PVD black
TPL-024-E-TG	Single Handle H01 280mm, keyed, PVD brass

42 & 45mm thick panels - 29.5mm spindle depth

TPL-024-G-S	Single Handle H01 280mm, keyed, brushed stainless
TPL-024-G-OL	Single Handle H01 280mm, keyed, PVD black
TPL-024-G-TG	Single Handle H01 280mm, keyed, PVD brass





Part Item numb	o. Itominamo	
	•	

Double handles - keyed

Contents

1 x internal handle set, 1 x external handle set, 2 x gasket, 3 x mounting screws

Outward opening

38 & 40mm thick panels - 16.5mm-20.5mm spindle depth

TPL-001-AC-S

Double Handle H01 280mm, keyed, brushed stainless

TPL-001-AC-OL

Double Handle H01 280mm, keyed, PVD black

TPL-001-AC-TG

Double Handle H01 280mm, keyed, PVD brass

42 & 45mm thick panels - 16.5mm-24.5mm spindle depth

TPL-001-AE-S Double Handle H01 280mm, keyed, brushed stainless
TPL-001-AE-OL Double Handle H01 280mm, keyed, PVD black
TPL-001-AE-TG Double Handle H01 280mm, keyed, PVD brass

Inward opening

38 & 40mm thick panels - 20.5mm-16.5mm spindle depth

TPL-001-CA-S

Double Handle H01 280mm, keyed, brushed stainless

TPL-001-CA-OL

Double Handle H01 280mm, keyed, PVD black

TPL-001-CA-TG

Double Handle H01 280mm, keyed, PVD brass

42 & 45mm thick panels - 24.5mm-16.5mm spindle depth

TPL-001-EA-S

Double Handle H01 280mm, keyed, brushed stainless

TPL-001-EA-OL

Double Handle H01 280mm, keyed, PVD black

TPL-001-EA-TG

Double Handle H01 280mm, keyed, PVD brass

Lock bodies

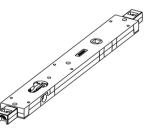
Contents

1 x lock body

For single handle

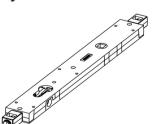
Non-keyed

TPL-004 Lock body to suit single handle 185mm, non-keyed



Keyed

TPL-025 Lock body to suit single handle 280mm, keyed



For double handle

<u>Keyed</u>

TPL-003 Lock body to suit double handle 280mm, keyed

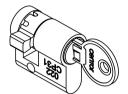


Part	Item number	Item name
Single Lock Cylinders		

3 pin 23mm

Contents

 $1 \times cylinder$, 3×5 -pin key, 1×20 mm long cylinder screw, $1 \times R$ ehanding instruction.



Keyed alike

TPL-022-KA-US15	Lock cylinder Euro single C4 3 pin 23mm, satin nickle
TPL-022-KA-MB	Lock cylinder Euro single C4 3 pin 23mm, matt black
TPL-022-KA-TG	Lock cylinder Euro single C4 3 pin 23mm, PVD brass
Keyed different	
TPL-022-KD-US15	Lock cylinder Euro single C4 3 pin 23mm, satin nickle
TPI -022-KD-MB	Lock cylinder Euro single C4 3 nin 23mm matt black

5 pin 32mm

TPL-022-KD-TG

Contents

 $1 \times cylinder$, 3×5 -pin key, 1×20 mm long cylinder screw, $1 \times R$ ehanding instruction.

Lock cylinder Euro single C4 3 pin 23mm, PVD brass

Lock cylinder Euro single C4 5 pin 32mm, PVD brass



TPL-023-KD-TG



TPL-023-KA-US15	Lock cylinder Euro single C4 5 pin 32mm, satin nickle
TPL-023-KA-MB	Lock cylinder Euro single C4 5 pin 32mm, matt black
TPL-023-KA-TG	Lock cylinder Euro single C4 5 pin 32mm, PVD brass
Keyed different	
TPL-023-KD-US15	Lock cylinder Euro single C4 5 pin 32mm, satin nickle
TPL-023-KD-MB	Lock cylinder Euro single C4 5 pin 32mm, matt black



Part	Item number	Item name

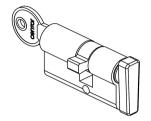
Double lock cylinders

3/5 pin 55mm (23-32) with removable thumb turn

Contents

1 x cylinder, 2 x 3-Pin key, 2 x 3-Pin thumb turn, 2 x 5-pin key, 1 x 20mm long cylinder screw

Keyed special - left hand



TPL-036-L-KS-US15 Lock cylinder Euro double C4 3/5 pin 55mm (23-32) left hand, satin nickle

TPL-036-L-KS-MB Lock cylinder Euro double C4 3/5 pin 55mm (23-32) left hand, matt black

TPL-036-L-KS-TG Lock cylinder Euro double C4 3/5 pin 55mm (23-32) left hand, PVD brass

Keyed special - right hand

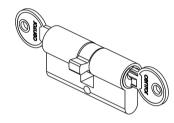
TPL-036-R-KS-US15	Lock cylinder Euro double C4 3/5 pin 55mm (23-32) right hand, satin nickle
TPL-036-R-KS-MB	Lock cylinder Euro double C4 3/5 pin 55mm (23-32) right hand, matt black
TPL-036-R-KS-TG	Lock cylinder Euro double C4 3/5 pin 55mm (23-32) right hand, PVD brass

5 pin 62mm (30-32)

Contents

1 x cylinder, 3 x 5-pin key, 1 x 20mm long cylinder screw

Keyed different - left hand



TPL-021-L-KD-US15 Lock cylinder Euro double C4 5 pin 62mm (30-32) left hand, satin nickle

TPL-021-L-KD-MB Lock cylinder Euro double C4 5 pin 62mm (30-32) left hand, matt black

TPL-021-L-KD-TG Lock cylinder Euro double C4 5 pin 62mm (30-32) left hand, PVD brass

Keyed different - right hand

TPL-021-R-KD-US15	Lock cylinder Euro double C4 5 pin 62mm (30-32) right hand, satin nickle
TPL-021-R-KD-MB	Lock cylinder Euro double C4 5 pin 62mm (30-32) right hand, matt black
TPL-021-R-KD-TG	Lock cylinder Euro double C4 5 pin 62mm (30-32) right hand, PVD brass

Spare thumb turn

Contents

1 x 3-pin thumb turn

A CONTRACTOR OF THE CONTRACTOR

3 pin removable thumb turn

TPL-037-KA-US15	Thumb turn 3 pin, satin nickle
TPL-037-KA-MB	Thumb turn 3 pin, matt black
TPL-037-KA-TG	Thumb turn 3 pin, PVD brass



Part	Item number	Item name
Shims		
	Contents	
	10 or 50 x shims	
	<u>5mm</u>	
	TPL-038-05-50	Shim 5mm (bag of 50)
	TPL-038-05-10	Shim 5mm (bag of 10)
\	<u>8mm</u>	
	TPL-038-08-50	Shim 8mm (bag of 50)
	TPL-038-08-10	Shim 8mm (bag of 10)
	<u>16mm</u>	
	TPL-038-16-50	Shim 16mm (bag of 50)
	TPL-038-16-10	Shim 16mm (bag of 10)
ransmission rod sets		
	Contents	
	2 x transmission roo	d with connector attached (one short, one long),
	2440mm high panel	
///	TPL-041-24	Transmission rod set hollow panels 2440mm panel
	3050mm high panel	
	TPL-041-30	Transmission rod set hollow panels 3050mm panel
	4000mm high panel	
	TPL-041-40	Transmission rod set hollow panels 4000mm panel
olt and adaptor kits		
·	Contents	
	n x bolt and adapto	or and the second secon
	Round	
	<u>12.7mm</u>	
	TPL-033-B-02	Bolt and adaptor kit, 12.7 diameter, single flat, stainless steel (bag of 2)
	TPL-033-B-20	Bolt and adaptor kit, 12.7 diameter, single flat, stainless steel (bag of 20)
	TPL-033-A-02	Bolt and adaptor kit, 12.7 diameter, double flat, stainless steel (bag of 2)
	TPL-033-A-20	Bolt and adaptor kit, 12.7 diameter, double flat, stainless steel (bag of 20)
	<u>12.5mm</u>	
	TPL-033-C-02	Bolt and adaptor kit, 12.5 diameter, single flat, stainless steel (bag of 2)
	TPL-033-C-20	Bolt and adaptor kit, 12.5 diameter, single flat, stainless steel (bag of 20)
	<u>12.0mm</u>	
	TPL-033-D-02	Bolt and adaptor kit, 12.0 diameter, single flat, stainless steel (bag of 2)
	TPL-033-D-20	Bolt and adaptor kit, 12.0 diameter, single flat, stainless steel (bag of 20)
	<u>11.5mm</u>	
	TPL-033-E-02	Bolt and adaptor kit, 11.5 diameter, single flat, stainless steel (bag of 2)
	TPL-033-E-20	Bolt and adaptor kit, 11.5 diameter, single flat, stainless steel (bag of 20)
	Square	

Bolt and adaptor kit, 8mm square, stainless steel (bag of 2)

Bolt and adaptor kit, 8mm square, stainless steel (bag of 20)

<u>8.0mm</u>

TPL-033-F-02

TPL-033-F-20





Part	Item number	Item name
Bolt guides		

Contents

n x bolt guide with 2 mounting screws each



TPL-034-NF-02 Bolt guide aluminium ID 13.0mm, single flat, 13mm offset (bag of 2)
TPL-034-NF-20 Bolt guide aluminium ID 13.0mm, single flat, 13mm offset (bag of 20)



12.4mm diameter

13mm diameter

TPL-035-NF-02	Bolt guide aluminium ID 12.4mm, single flat, 20mm offset (bag of 2)
TPL-035-NF-20	Bolt guide aluminium ID 12.4mm, single flat, 20mm offset (bag of 20)

Centor Australia

1300 236 867 +61 7 3868 5777 mail@centor.com centor.com

