

**S4** 

# RETRACTABLE SCREENS

# Effortless Finger-Tip Operation for Wider Openings

The award-winning S4 Screen allows homeowners with large doors to enjoy the luxury of insideoutside living without the traditional compromises: insects, glare and loss of privacy. Designed to fit nearly any door, folding, french or sliding the S4 delivers unparalled engineering.



Operating with just a fingertip, Centor's unique load balancing technology allows screens and blinds to glide smoothly across the entire opening and effortlessly stop at any desired position. When not in use, the screen or blind retracts discreetly into the frame, removing visual distractions to the view outside while also protecting it from damage, dust or dirt.









#### Finger-tip operation

Engineered to glide from any height



#### Unobtrusive

Screens are there when needed & hidden when not



#### Made to order

Custom-made to your specific requirements



# Reduce cooling needs

Screens allow breezes



#### Replaceable

Blinds can be replaced should tastes change




## **TECHNICAL BENEFITS**

- Fabrics are fully retained in the frame with no gaps to allow total control
  of insects, sunlight and privacy.
- Screen fabric is held securely in place by top and bottom tabs, preventing screen blow-out – even in a breeze.
- S4 can be mounted on the inside or outside drainage holes are added to the sill for externally mounted systems.
- Sill cover is quick and easy to remove to make cleaning trouble free.



## **CONFIGURATIONS**

The S4 Screen & Blind System



**Single** A single screen that extends from one side of the frame and covers the full width of the opening.



**Double** | Two screens or blinds (in the same fabric option), which meet at any point along the opening.




**Combination** | A combination of two fabric types — both covering the full width — such as a screen from the left and a blind from the right.



**Corner** | Two screens or blinds (in the same fabric option), meet at a 90-degree angle opening for post-less corner openings.

## **INSECT SCREEN OPTIONS**

Insect mesh is available in two different weave styles to suit varying environmental requirements.



**Standard weave** | Keeps insects like moths, flies and mosquitoes outside with durable polyester / PVC mesh construction. *Openness:* 46%

**Tight weave** | Made from the same durable material but feature a smaller aperture to protect against tiny insects like midges. *Openness: 37%* 

## **BLIND OPTIONS**

Centor blinds come in three forms, available in a choice of fade-resistant colours to suit any internal or external palette.



Light-filtering





Sun-filtering

Blackout










# centor

#### Complementary S4 Corner Screer



#### Complementary S2 Retractable Screen



# FRAME SIZE



Specially designed for large doors, the S4 can span 4000mm high and 9013mm wide.<sup>1</sup> See table below.

# FRAME COLOUR

Constructed from durable aluminum, the frame can be powder-coated in one of our popular colours or customised to match the colours of existing doors and windows.

Fabric Type	Overall Frame Height (mm)	Overall Frame Width (mm)							Location	
		Single	Double <sup>2</sup>	Combo	Corner	Corner XO-OX <sup>2</sup>	Jambless <sup>2</sup>	XO or OX <sup>2</sup>	Inside	Outside
Standard weave mesh	815 - 3200	1015 - 4611	1015 - 9013	1015 - 4676	910 - 4591	1061 - 10206	913 - 10209	1015 - 10311	<b>√</b>	<b>√</b>
	3201 - 4000	1015 - 3003	1015 - 5797	1015 - 3068	~	~	913 - 8601	1015 - 8703	<b>√</b>	<b>√</b>
Tight weave mesh	815 - 3200	1015 - 4197	1015 - 8185	1015 - 4262	910 - 4177	1061 - 9792	913 - 9795	1015 - 9897	<b>√</b>	<b>√</b>
	3201 - 4000	1015 - 3003	1015 - 5797	1015 - 3068	~	~	913 - 8601	1015 - 8703	<b>√</b>	<b>√</b>
Boston, blockout	815 - 2900	1015 - 2532	1015 - 4855	1015 - 2597	910 - 2512	~	~	~	<b>√</b>	Х
Boston, light-filtering	815 - 2900	1015 - 4197	1015 - 8185	1015 - 4262	910 - 4177	~	~	~	<b>√</b>	Х
Tuscany, blockout	815 - 2900	1015 - 2740	1015 - 5271	1015 - 2805	910 - 2720	~	~	~	<b>√</b>	Х
Tuscany, light-filtering	815 - 2900	1015 - 4197	1015 - 8185	1015 - 4262	910 - 4177	~	~	~	<b>√</b>	Х
Mercury, blockout	815 - 3000	1015 - 3161	1015 - 6113	1015 - 3226	910 - 3141	~	~	~	<b>√</b>	Х
Mercury, light-filtering	815 - 3000	1015 - 4197	1015 - 8185	1015 - 4262	910 - 4177	~	~	~	<b>√</b>	Х
Sun-filter	815 - 3200	1015 - 4543	1015 - 8877	1015 - 4608	910 - 4523	~	~	~	<b>√</b>	<b>√</b>

<sup>1</sup> Fabric widths are established by fabric thickness. Due to variations in fabric thickness, the maximum width may not be achievable. In such cases, we offer an alternative colour and fabric type.

<sup>&</sup>lt;sup>2</sup> All screens over 5910mm will require frame joiners to head and sill.