

S4 Screen & Shade System

The award-winning S4 Screen allows homeowners with large doors to enjoy the luxury of inside-outside living without the traditional compromises: insects, glare and loss of privacy. Designed to fit nearly any door — folding, double-swing or sliding — S4 delivers unparalled engineering.

Operating with just a fingertip, Centor's unique load balancing technology allows screens and shades to glide smoothly across the entire opening and effortlessly stop at any desired position.

When not in use, the screen or shade retracts discreetly into the frame, removing visual distractions to the view outside while also protecting it from damage, dust or dirt.







Finger-tip operation Engineered to glide from any height



Unobtrusive Screens are there when needed & hidden when not



Replaceable Shades can be replaced should tastes change

-		٦.
-	_	
-	_	
-	_	
	1	L
_	*	1

Made to order Custom-made to your specific requirements

Technical benefits


- Fabrics are fully retained within the frame with no gaps — to allow total control of insects, sunlight and privacy.
- Screen and shade fabrics are held securely in place by top and bottom tabs, preventing screen blow-out even in a breeze.
- S4 can be mounted on the inside or outside drainage holes are added to the sill for externally mounted systems.
- Sill cover is quick and easy to remove to make cleaning trouble free.



Shades


Interior shades

Luxury shade fabrics are available in light-filtering and blockout options for systems mounted on the inside of the opening.



Configurations

The S4 Screen & Shade System is available in four configurations:



Single

A single screen or shade that extends from one side of the frame to cover the full width of the opening.



A combination of two fabric types — both covering the full width — such as a screen from the left & a shade from the right.

Double

Two screens or shades (in the same fabric option), which meet at any point along the opening.

Corner

Two screens or shades (in the same fabric option) meet at a 90-degree angle opening for post-less corner openings.

Aluminum frame

S4 is constructed from durable aluminum. The frame can be painted in one of our popular colors (centor.com/us/screens) or customized to color match existing doors and windows³.




Sun-filtering shades Perfect for reducing glare, solar heat gain and fading. Can be

fitted internally or externally but a popular choice for outside given its hard-wearing, easy-clean qualities.



Insect screens

Durable polyester/PVC mesh is available in two different weave styles to keep even the smallest insects outside.



Standard weave

Keeps insects like moths, flies and mosquitoes outside, while standing the test of time with a durable polyester/PVC mesh construction.

Openness: 46%

Tight weave

Made from the same durable material as our standard weave but features a smaller aperture to protect against tiny insects like midges.

Openness: 37%

Frame size

Fabric type	Overall frame width		Overall frame	Install location		
	Single	Combo	Double ²	height (mm)	Inside	Outside
Standard weave mesh	40 - 181 ½" 1015 - 4611mm	40 - 184 ¼₅" 1015 - 4676mm	40 - 354 ¹³ /16" 1015 - 9013mm	32 ⅓ - 126 " 815 - 3200mm	\checkmark	\checkmark
Tight weave mesh	40 - 181 ½" 1015 - 4611mm	40 - 184 ¼₅" 1015 - 4676mm	40 - 354 ¹³ /16" 1015 - 9013mm	32 ⅓ - 126" 815 - 3200mm	\checkmark	\checkmark
Boston, blockout	40 - 132 ¹⁵ /16" 1015 - 3377mm	40 - 135 ½" 1015 - 3442mm	40 - 257 %" 1015 - 6545mm	32 ¼ - 118 ¾ 815 - 3002mm	\checkmark	
Boston, light-filtering	40 - 140 ¹³ /16" 1015 - 3577mm	40 - 143 ¾" 1015 - 3642mm	40 - 273 ¾" 1015 - 6945mm	32 ¼ - 118 ¾ 815 - 3002mm	\checkmark	
Tuscany, blockout	40 - 132 ¹⁵ /16" 1015 - 3377mm	40 - 135 ½" 1015 - 3442mm	40 - 257 %" 1015 - 6545mm	32 ¼ - 118 ¾ 815 - 3002mm	\checkmark	
Tuscany, light-filtering	40 - 157 %" 1015 - 4011mm	40 - 160 7/16" 1015 - 4076mm	40 - 307 %,6" 1015 - 7813mm	32 ½ - 118 ¾ 815 - 3002mm	\checkmark	
Mercury, blockout	40 - 157 ⅔" 1015 - 4011mm	40 - 160 7/16" 1015 - 4076mm	40 - 307 ⁹ /16" 1015 - 7813mm	32 ¼ - 118 ¾ 815 - 3002mm	\checkmark	
Mercury, light-filtering	40 - 181 ½" 1015 - 4611mm	40 - 184 ¼₅" 1015 - 4676mm	40 - 354 ¹³ /16" 1015 - 9013mm	32 ¼ - 118 ¾ 815 - 3002mm	\checkmark	
Sun-filter	40 - 132 ¹⁵ /16" 1015 - 3377mm	40 - 135 ½" 1015 - 3442mm	40 - 257 %" 1015 - 6545mm	32 ⅓ - 126" 815 - 3200mm	\checkmark	\checkmark

Specially designed for large doors, S4 can span 126' (3200mm) high and 354 ¹³/₁₆" (9013mm) wide.¹

¹ Fabric widths are established by fabric thickness. Variations in fabric thickness may mean the maximum width can not be achieved. In these cases we offer an alternative color or fabric type or an extended lead time to allow fabric to be resupplied from the mill.

 $^2\,$ All screens over 232 $5\!\!\!/\!\!\!/ 8"$ (5910mm) width require frame joiners to the head and sill.

³ Additional fee applies.



S4 Corner Screen Insect screens &/or shades for post-less doors or windows

Complementing systems



S2 Screen A retractable insect screen for smaller doors or windows



mail.us@centor.com centor.com